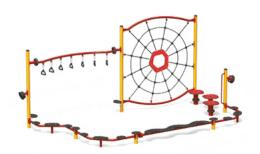




PSYCHOMOTOR COURSES

LAYOUTS high in play value

Our most popular system of deck-less challenge circuits. Both diversified and easy to arrange, the J2 promotes physical activity, pure and simple. The modular components of the J2 series can be used to create stand-alone circuits or one that complement the J3 series. J2: the simple way to design layouts high in play value.











Jambette....





J2-15011-5B



J2-15010-5B



J2-15031-5B 🚮







J2-15016-5B



J2-16041-5B



J2-16015-5B

Model	Name	Age group	Child capacity	Required surface	Fall height	4
J2-15010-5B	The exerciser	5-12 years old	1	18' x 16' / 5.5 m x 4.9 m	4'2" / 1.3 m	
J2-15011-5B	The log roll	5-12 years old	2	19' x 16' / 5.8 m x 4.9 m	5'7" / 1.7 m	
J2-15016-5B	The balance beam	5-12 years old	3	20' x 15' / 6.1 m x 4.6 m	0'8" / 0.2 m	
J2-15019-5B	The oscillating balance beam	5–12 years old	3	22' x 18' / 6.7 m x 5.5 m	0'9" / 0.3 m	
J2-15031-5B	The reel	18 months-12 years old	1	18' x 14' / 5.5 m x 4.2 m	3' 2" / 0.9 m	
J2-16015-5B	The cable bridge	18 months-12 years old	4	23' x 17' / 7 m x 5.2 m	4' 2" / 1.3 m	
J2-16041-5B	The fin bridge	5–12 years old	8	24' x 18' / 7.3 m x 5.5 m	5' 5" / 1.7 m	



Based on the CAN/CSA-Z614 Standard, installation on a cushioning surface and compliance with clearance distances are required during installation.



This logo identifies products that are wheelchair accessible in accordance with Appendix H of the CAN/CSA-Z614 standard and the Americans With Disabilities Act Accessibility Guidelines (ADAAG).





J2-15017-5B





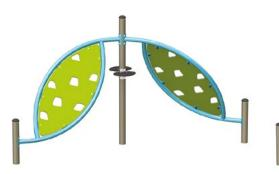
J2-15022-5B





J2-15024-5B





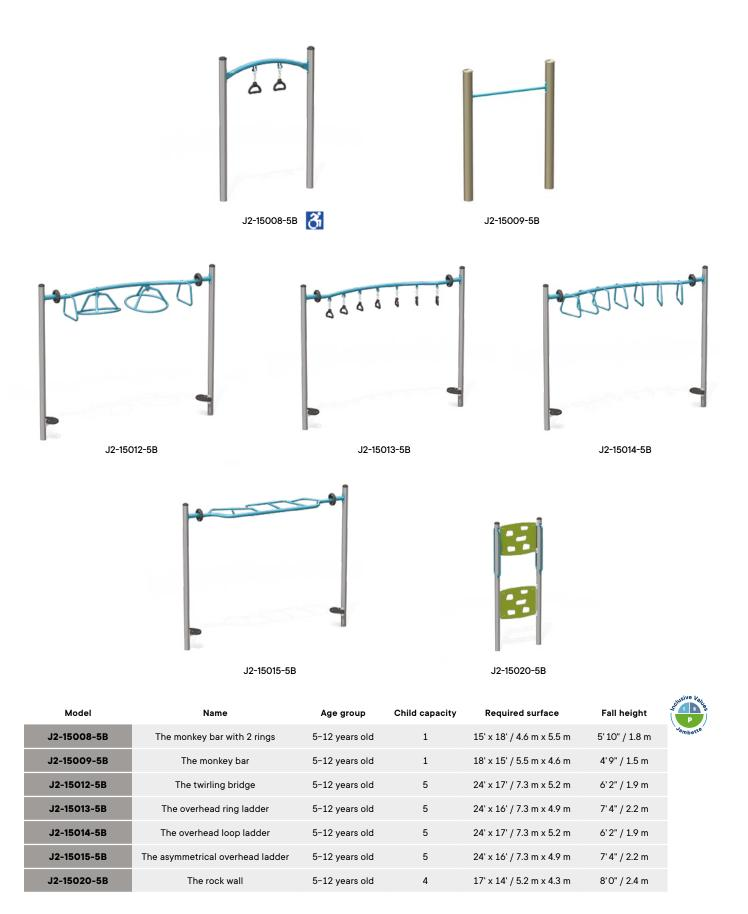
J2-16038-5B

J2-16039-5B

Model	Name	Age group	Child capacity	Required surface	Fall height	
J2-15017-5B	The spider web	5-12 years old	5	24' x 17' / 7.3 m x 5.2 m	8'3" / 2.2 m	ambette
J2-15021-5B	The crab climber	5-12 years old	6	24' x 15' / 7.3 m x 4.6 m	7' 4" / 2.2 m	
J2-15022-5B	The vertical net	5-12 years old	5	24' x 16' / 7.3 m x 4.9 m	7'7" / 2.3 m	
J2-15023-5B	The stone crossing	5-12 years old	5	24' x 18' / 7.3 m x 5.5 m	2'6" / 0.8 m	
J2-15024-5B	The art deco bridge	5-12 years old	5	24' x 16' / 7.3 m x 4.9 m	7'4" / 2.2 m	
J2-16018-5B	The volcanic stone crossing	5-12 years old	5	24' x 18' / 7.3 m x 5.5 m	2'8" / 0.8 m	
J2-16038-5B	The alga climber	5-12 years old	8	25' x 19' / 7.6 m x 5.8 m	4' 10" / 1.5 m	
J2-16039-5B	The alga climber-steel	5-12 years old	8	25' x 19' / 7.6 m x 5.8 m	4' 10" / 1.5 m	

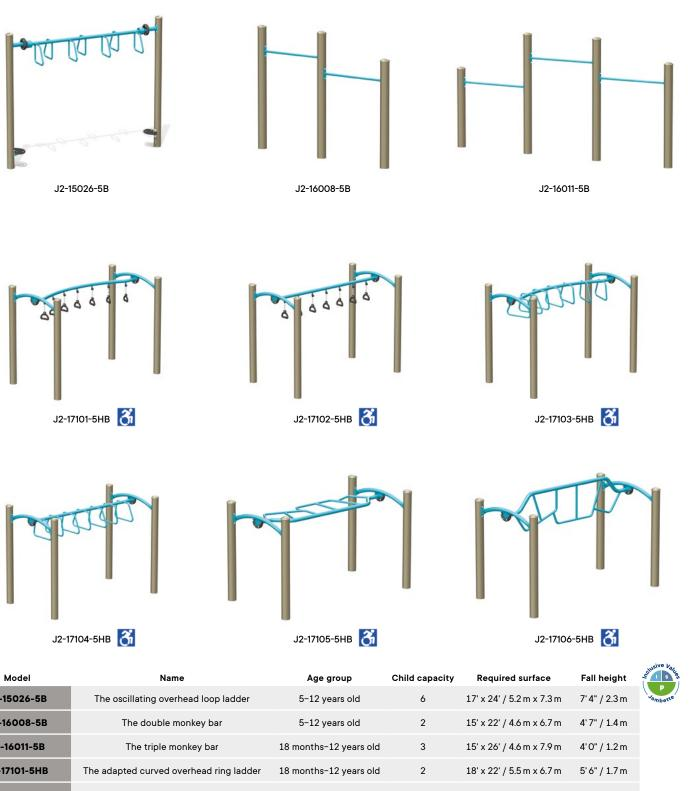


Based on the CAN/CSA-Z614 Standard, installation on a cushioning surface and compliance with clearance distances are required during installation.





Based on the CAN/CSA-Z614 Standard, installation on a cushioning surface and compliance with clearance distances are required during installation. This logo identifies products that are wheelchair accessible in accordance with Appendix H of the CAN/CSA-Z614 standard and the Americans With Disabilities Act Accessibility Guidelines (ADAAG).



			• •	•	-
J2-15026-5B	The oscillating overhead loop ladder	5-12 years old	6	17' x 24' / 5.2 m x 7.3 m	7' 4" / 2.3 m
J2-16008-5B	The double monkey bar	5-12 years old	2	15' x 22' / 4.6 m x 6.7 m	4' 7" / 1.4 m
J2-16011-5B	The triple monkey bar	18 months-12 years old	3	15' x 26' / 4.6 m x 7.9 m	4'0" / 1.2 m
J2-17101-5HB	The adapted curved overhead ring ladder	18 months-12 years old	2	18' x 22' / 5.5 m x 6.7 m	5' 6" / 1.7 m
J2-17102-5HB	The adapted overhead ring ladder	18 months-12 years old	2	18' x 22' / 5.5 m x 6.7 m	5' 6" / 1.7 m
J2-17103-5HB	The adapted curved overhead loop ladder	18 months-12 years old	2	18' x 22' / 5.5 m x 6.7 m	5' 6" / 1.7 m
J2-17104-5HB	The adapted overhead loop ladder	18 months-12 years old	2	18' x 22' / 5.5 m x 6.7 m	5' 6" / 1.7 m
J2-17105-5HB	The adapted asymmetrical overhead ladder	18 months-12 years old	2	18' x 22' / 5.5 m x 6.7 m	4' 5" / 1.4 m
J2-17106-5HB	The adapted monkey crossing	18 months-12 years old	2	18' x 22' / 5.5 m x 6.7 m	5'6" / 1.7 m

Based on the CAN/CSA-Z614 Standard, installation on a cushioning surface and compliance with clearance distances are required during installation.

This logo identifies products that are wheelchair accessible in accordance with Appendix H of the CAN/CSA-Z614 standard and the Americans With Disabilities Act Accessibility Guidelines (ADAAG).

Jambette....

700, rue des Calfats Lévis, Québec GóY 9E6 Canada

Tel: 418 837-8246 Toll free: 1 877 363-2687 Fax: 418 837-2916

jambette.com

We reserve the right to change product features, prices and service details without notice. LICENCE RBQ: 8330-7280-51



This logo identifies products that are wheelchair accessible in accordance with Appendix H of the CAN/CSA-Z614 standard and the Americans With Disabilities Act Accessibility Guidelines (ADAAG).





The International Play Equipment Manufacturers Association (IPEMA) provides a third-party certification to ensure product conformance to specific ASTM and/or CSA standards. Each product promoted here, if certified by IPEMA, includes the name and model number for you to search the IPEMA website for verification. To verify product certification, visit **www.ipema.org** and conduct a search.

PRINTED IN CANADA